DISSECT: DISENTANGLED SIMULTANEOUS EXPLANATIONS VIA CONCEPT TRAVERSALS

Asma Ghandeharioun Google Research / MIT aghandeharioun@google.com

Chun-Liang Li, Brendan Jou, Brian Eoff Google Research {chunliang,bjou,beoff}@google.com Been Kim Google Research beenkim@google.com

Rosalind W. Picard
MIT
picard@media.mit.edu

ABSTRACT

Explaining deep learning model inferences is a promising venue for scientific understanding, improving safety, uncovering hidden biases, evaluating fairness, and beyond, as argued by many scholars. One of the principal benefits of counterfactual explanations is allowing users to explore "what-if" scenarios through what does not and cannot exist in the data, a quality that many other forms of explanation such as heatmaps and influence functions are inherently incapable of doing. However, most previous work on generative explainability cannot disentangle important concepts effectively, produces unrealistic examples, or fails to retain relevant information. We propose a novel approach, DISSECT, that jointly trains a generator, a discriminator, and a concept disentangler to overcome such challenges using little supervision. DISSECT generates Concept Traversals (CTs), defined as a sequence of generated examples with increasing degrees of concepts that influence a classifier's decision. By training a generative model from a classifier's signal, DISSECT offers a way to discover a classifier's inherent "notion" of distinct concepts automatically rather than rely on user-predefined concepts. We show that DISSECT produces CTs that (1) disentangle several concepts, (2) are influential to a classifier's decision and are coupled to its reasoning due to joint training (3), are realistic, (4) preserve relevant information, and (5) are stable across similar inputs. We validate DISSECT on several challenging synthetic and realistic datasets where previous methods fall short of satisfying desirable criteria for interpretability and show that it performs consistently well. Finally, we present experiments showing applications of DISSECT for detecting potential biases of a classifier and identifying spurious artifacts that impact predictions.

1 Introduction

Explanation of the internal inferences of deep learning models remains a challenging problem that many scholars deem promising for improving safety, evaluating fairness, and beyond [13, 16, 23, 49]. Many efforts in explainability methods have been working towards providing solutions for this challenging problem. One way to categorize them is by the type of explanations, some post hoc techniques focusing on the importance of individual features, such as saliency maps [19, 47, 76, 79], some on importance of individual examples [33, 34, 39, 87], some on importance of highlevel concepts [35]. There has been active research into the shortcomings of explainability methods (e.g. [1, 30, 61, 70, 84]) and determining when attention can be used as an explanation [84].

While these methods focus on information *that already exists* in the data, either by weighting features or concepts in training examples or by selecting important training examples, recent progress in generative models [12, 29, 36, 40, 45] has lead to another family of explainability methods that provide explanations by *generating new* examples or features [14, 32, 68, 73]. New examples or features can be used to generate *counterfactuals* [82] allowing users to ask: what if this sample were to be classified as the opposite class, and how would it differ? This way of explaining mirrors the

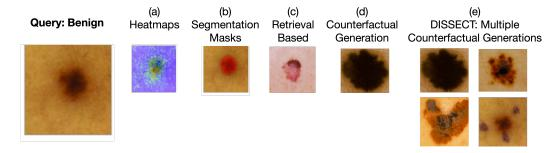


Figure 1: Examples of explainability methods applied to a melanoma classifier. Explanation by (a) heatmaps (e.g. [19, 47, 76, 79]), (b) segmentation masks (e.g. [22, 69]), (c) sample retrieval (e.g. [72]), (d) counterfactual generation (e.g. [68, 73]), (e) and multiple counterfactual generations such as DISSECT. Multiple counterfactuals could highlight several different ways that changes in a skin lesion could reveal its malignancy and overcome some of the blind spots of the other approaches. For example, they can demonstrate that large lesions, jagged borders, and asymmetrical shapes lead to melanoma classification. They can also show potential biases of the classifier by revealing that surgical markings can spuriously lead to melanoma classification.

way humans reason, justify decisions [3], and learn [4, 6, 83]. Additionally, users across visual, auditory, and sensor data domains found examples the most preferred means of explanations [31].

To illustrate the benefits of counterfactual explanations, consider a dermatology task where an explanation method is used to highlight why a certain sample is classified as benign/malignant (Fig. 1). Explanations like heatmaps, saliency maps, or segmentation masks only provide partial information. Such methods might hint at what is influential within the sample, potentially focusing on the lesion area. However, they cannot show what kind of changes in color, texture, or inflammation could transform the input at hand from benign to malignant. Retrieval-based approaches that provide examples that show a concept are not enough for answering "what-if" questions either. A retrieval-based technique might show input samples of malignant skin lesions that have similarities to a benign lesion in patient A, but from a different patient B, potentially from another body part or even a different skin tone. Such examples do not show what this benign lesion in patient A would have to look like if it were classified as malignant instead. On the other hand, counterfactuals depict how to modify the input sample to change its class membership. A counterfactual explanation visualizes what a malignant tumor could look like in terms of potential color or texture, or inflammation changes on the skin. Better yet, multiple counterfactuals could highlight several different ways that changes in a skin lesion could reveal its malignancy. For a classifier that relies on surgical markings [86] as well as meaningful color/texture/size changes to make its decision, a single explanation might fail to reveal this flaw resulting from dependence on spurious features, but multiple distinct explanations shed light on this phenomenon. Multiple explanations are strongly preferred in several other domains, such as education, knowledge discovery, and algorithmic recourse generation [17, 54].

In this work, we propose a generation-based explainability method called DISSECT that generates Concept Traversals (CTs)-sequences of generated examples with increasing degrees of concepts' influence on a classifier's decision. While current counterfactual generation techniques fail to satisfy the most consistently agreed-upon properties desired for an explainability method simultaneously [50, 60, 68, 73, 74], DISSECT aims to overcome this challenge. CTs are generated by jointly training a generator, a discriminator, and a CT disentangler to produce examples that (1) express one distinct factor [50] at a time; (2) are influential [73, 74] to a classifier's decision and are coupled to the classifier's reasoning, due to joint training; (3) are realistic [73]; (4) preserve relevant information [50, 60, 68]; and (5) are stable across similar inputs [21, 50, 60]. Compared to other approaches that require a human to identify concepts a priori and find samples representing them, e.g. [9, 35], DISSECT uncovers them automatically. We compare DISSECT with several baselines, some of which have been optimized for disentanglement, some used extensively for explanation, and some that fall in between. DISSECT is the only technique that performs well across all these dimensions. Other baselines either have a hard time with influence, lack fidelity, generate poor quality and unrealistic samples, or do not disentangle properly. We evaluate DISSECT using 3D Shapes [7], CelebA [44], and a new synthetic dataset inspired by real-world dermatology challenges. We show that DISSECT outperforms prior work in addressing all of these challenges. We discuss applications to detect a classifier's potential biases and identify spurious artifacts using simulated experiments.

This paper makes five main contributions: 1) presents a novel counterfactual explanation approach that manifests several desirable properties outperforming baselines; 2) demonstrates applications

through experiments showcasing the effectiveness of this approach for detecting potential biases of a classifier; 3) presents a set of explainability baselines inspired by approaches used for generative disentanglement; 4) translates desired properties commonly referred to in the literature across forms of explanation into measurable quantities for benchmarking and evaluating counterfactual generation approaches; 5) releases a new synthetic dermatology dataset inspired by real-world challenges.

2 RELATED WORK

Our method relates to the active research area of post hoc explainability methods. One way to categorize them is by explanation form. While met with criticisms [1, 75], many feature-based explainability methods are shown to be useful [47, 79], which assign a weight to each input feature to indicate their importance in classification [10, 57]. Example-based methods are another popular category [33, 34, 39, 87] that instead assign importance weights to individual examples. More recently, concept-based methods have emerged that attribute weights to concepts, i.e., higher-level representations of features [22, 25, 35] such as "long hair".

Our work leverages recent progress in generative modeling, where the explanation is presented through several conditional generations [52, 56]. Efforts for the "discovery" of concepts are also related to learning disentangled representations [12, 29, 35, 36], which has been shown to be challenging without additional supervision [45]. Recent findings suggest that weak supervision in the following forms could make the problem identifiable: how many factors of variation have changed [71], using labels for validation [46], or using sparse labels during training [46]. While some techniques like Conditional Subspace VAE (CSVAE) [38] began to look into conditional disentanglement by incorporating labels, their performance has not yet reached their unconditional counterparts. Our work uses a new form of weak supervision to improve upon existing methods: the posterior probability and gradient of the classifier-under-test.

Many explainability methods have emerged that use generative models to modify existing examples or generate new examples [14, 15, 26, 32, 48, 68, 73]. Most of these efforts use pre-trained generators and generate a new example by moving along the generator's embedding. Some aim to generate samples that would flip the classifier's decision [15, 32], while others aim to modify particular attribution of the image and observe the classifier's decision change [14]. More recent work allows the classifier's predicted probabilities or gradients to flow through the generator during training [68], and visualize the continuous progression of a key differential feature [73]. This progressive visualization has additional benefits, as Cai et al. [9] showed that pathologists could iterate more quickly using a tool that allowed them to progressively change the value of a concept, compared to purely using examples. Additionally, continuous exaggeration of a concept facilitated thinking more systematically about the specific features important for diagnosis.

Most of these approaches assume that there is only one path that crosses the decision boundary, and they generate examples along that path. Our work leverages both counterfactual generation techniques and ideas from the disentanglement literature to generate diverse sets of explanations via multiple distinct paths influential to the classifier's decision, called Concept Traversals (CT). Each CT is made of a sequence of generated examples that express increasing degrees of a concept.

3 METHODS

Our key innovation is developing an approach to provide multiple potential counterfactuals. We show how to successfully incorporate the classifier's signal while *disentangling* relevant concepts. We review existing generative models for building blocks of our approach, and follow Singla et al. [73] for DISSECT's backbone. This choice is informed by the good conditional generation capability of [73] and being a strong interpretability baseline. We then introduce a novel component for unsupervised disentanglement of explanations. Multiple counterfactual explanations could reveal several different paths that flip the classification outcome and shed light on different biases of the classifier. However, a single explanation might fail to reveal such information. Disentangling distinct concepts without relying on predefined user labels reduces the burden on the user side. Additionally, it can surface concepts that the user might have missed otherwise. However, unsupervised disentanglement is particularly challenging [45]. To address this challenge, we design a disentangler network. The disentangler, along with the generator, indirectly enforces different concepts to

be as distinct as possible. This section summarizes our final design choices. For more details about baselines, DISSECT, and ablations studies, see $\S A.1$, $\S A.2$, and $\S A.6$, respectively.

Notation. Without loss of generality, we consider a binary classifier $f: X \to Y = \{-1, 1\}$ such that f(x) = p(y = 1|x) where $x \sim \mathcal{P}_X$. We want to find K latent concepts that contribute to the decision-making of f. Given $x, \alpha \in [0,1]$, and k, we want to generate an image, \bar{x} , by perturbing the latent concept k, such that the posterior probability $f(\bar{x}) = \alpha$. In addition, when conditioning on x and a concept k, by changing α , we hope for a smooth change in the output image \bar{x} . This smoothness resembles slightly changing the degree of a concept. Putting it together, we desire a generic generation function that generates \bar{x} , defined as $\mathcal{G}(x,\alpha,k;f): X\times [0,1]\times \{0,1,\ldots,K-1\}\to X$, where $f(\mathcal{G}(x,\alpha,k;f)) \approx \alpha$. The generation function \mathcal{G} conditions on x and manipulates the concept k such that a monotonic change in the $f(\mathcal{G}(x,0,k)), \ldots, f(\mathcal{G}(x,1,k))$ is achieved.

ENCODER-DECODER ARCHITECTURE

We realize the generic (conditional) generation process using an encoder-decoder framework. The input x, is encoded into an embedding E(x), before feeding into the generator G, which serves as a decoder. In addition to E(x), we have a conditional input $c(\alpha, k)$ for the k^{th} latent concept we are going to manipulate with level α . α is the desired prediction of f we want to achieve in the generated sample by perturbing the k^{th} latent concept. The generative process \mathcal{G} can be implemented by $G(E(x), c(\alpha, k))$, where we can manipulate c for interpretation via conditional generation.

There are many advances in generative models, which can be adopted to train $G(E(x), c(\alpha, k))$. For example, Variational Autoencoders (VAE) explicitly designed for disentanglement [11, 29, 38, 41]. However, VAE-based approaches often generate blurry images which requires customized architecture designs [63, 81]. In contrast, GANs [24] tend to generate high-quality images. Therefore, we consider an encoder-decoder design with GANs [5, 55, 58, 64, 66, 89] to have flexible controllability and high quality generation for explainability.

There are different design choices for realizing the conditioning code c. A straightforward option is multiplying a K-dimensional one-hot vector, which specifies the desired concept k, with the probability α . However, conditioning on continuous variables is usually challenging for conditional GANs compared with their discretized counterparts [52]. Therefore, we discretize α into $[0, 1/N, \dots, 1]$, and parametrize c as a binary matrix $[0,1]^{(N+1)\times K}$ for N+1 discrete values and K concepts, following Singla et al. [73]. Therefore, $c(\alpha, k)$ denotes that we set the elements (m, k) to be 1, where m is an integer and $m/N \le \alpha < (m+1)/N$. See § A.2 for more details.

We include the following elements in our objective function following Singla et al. [73], and further modify them to support multiple concepts:

Interpreting classifiers. We align the generator outputs with the classifier being interpreted ¹:

$$\mathcal{L}_f(G) = \alpha \log \left(f(G(x, c(\alpha, k))) + (1 - \alpha) \log \left(1 - f(G(x, c(\alpha, k))) \right) \right). \tag{1}$$

Reconstruction. We adopt ℓ_1 reconstruction loss in our encoder-decoder design [55, 89]. Given $x \sim \mathcal{P}_X$ and classifier f, the ground-truth α for all concepts is f(x):

$$\mathcal{L}_{\text{rec}}(G) = \frac{1}{K} \sum_{k=0}^{K-1} \left\| x - G(x, c(f(x), k)) \right\|_{1}.$$
 (2)

Reconstruction. We adopt
$$\ell_1$$
 reconstruction loss in our encoder-decoder design [55, 89]. Given $x \sim \mathcal{P}_X$ and classifier f , the ground-truth α for all concepts is $f(x)$:

$$\mathcal{L}_{rec}(G) = \frac{1}{K} \sum_{k=0}^{K-1} \left\| x - G(x, c(f(x), k)) \right\|_1. \tag{2}$$
Cycle consistency. Define $\bar{x}_{\alpha,k} = G(x, c(\alpha, k))$. We add a cycle consistency loss [89]:

$$\mathcal{L}_{cyc}(G) = \frac{1}{K} \sum_{k=0}^{K-1} \mathbb{E}_{\alpha} \left[\left\| x - G(\bar{x}_{\alpha,k}, c(f(x), k)) \right\|_1 \right]. \tag{3}$$
GAN loss. We use spectral normalization [53] with its hinge loss variant [52] to compare the distribution $x \sim \mathcal{P}_X$ and the generated data:

$$\mathcal{L}_{cGAN}(D) = -\mathbb{E}_{x \sim \mathcal{P}_X} \left[\min \left(0, -1 + D(x) \right) \right] - \mathbb{E}_{x \sim \mathcal{P}_X} \mathbb{E}_{\alpha, k} \left[\min \left(0, -1 - D \left(G \left(x, c(\alpha, k) \right) \right) \right) \right],$$
 (4)

$$\mathcal{L}_{cGAN}(G) = -\mathbb{E}_{x \sim \mathcal{P}_X} \mathbb{E}_{\alpha, k} \left[D(G(x, c(\alpha, k))) \right].$$
 (5)

¹Note that G is trained having access to f's signal. The LogLoss between the desired probability α and the predicted probability of the perturbed image is minimized. Thus, the model supports fidelity by design.

²One can use any GAN loss [2, 24, 27, 42, 53, 88]. Generated data comes from uniformly sampling $k \& \alpha$.

3.2 Enforcing disentanglement

Ideally, we want the K concepts to capture distinctively different qualities influential to the classifier being explained. Though G is capable of expressing K different concepts, the above formulation does not enforce distinctness among them. To address this challenge, we introduce a *concept disentangler* R inspired by the disentanglement literature [8, 11, 12, 29, 38, 41, 43]. Most disentanglement measures quantify proxies of *distinctness* of changes *across* latent dimensions and *similarity* of changes *within* a latent dimension [45]. This is usually achieved through latent code traversal, keeping a particular dimension fixed, or keeping all but one dimension fixed. Thus, we design R to encourage *distinctness* across concepts and *similarity* within a concept.

The K concepts can be viewed as "knobs" that can modify a sample along a conceptual dimension. Without loss of generality, we assume modifying only one "knob" at a time. Given a pair of images (x,x'), R tries to predict which concept $k,k\in\{0,\ldots,K-1\}$, has perturbed query x to produce x'. To formalize this, let $\bar{x}_{k,\alpha}=G(x,c(\alpha,k))$ and $\tilde{x}_k=G(\bar{x}_{k,\alpha},c(f(x),k))$. The loss function is

$$\mathcal{L}_r(G, R) = \mathbb{CE}(e_k, R(x, \bar{x}_k)) + \mathbb{CE}(e_k, R(\bar{x}_k, \tilde{x}_k)), \tag{6}$$

where \mathbb{CE} is the cross entropy and e_k is a one-hot vector of size K for the k^{th} concept. Note that while the k^{th} "knob" can modify a sample query with α degree, $\alpha \in [0, 1/N, \dots, 1], R$ tries to solve a multi-class binary prediction problem. Thus, for any $\alpha, \alpha \neq f(x), R(x, \bar{x}_k)$ is trained to predict a one-hot vector for the k^{th} concept. Furthermore, note that no external labels are required to distinguish between concepts. Instead, by jointly optimizing R and R, we penalize the generator R if any concept knob results in similar-looking samples to other concept knobs. Encouraging noticeably distinct changes across concept knobs indirectly promotes disentanglement. In summary, the overall objective function of our method is:

$$\min_{G,R} \max_{D} \lambda_{\text{cGAN}} \mathcal{L}_{\text{cGAN}}(D,G) + \lambda_{f} \mathcal{L}_{f}(D,G) + \lambda_{\text{rec}} \mathcal{L}_{\text{rec}}(G) + \lambda_{\text{rec}} \mathcal{L}_{\text{cyc}}(G) + \lambda_{r} \mathcal{L}_{r}(G,R).$$
(7)

We call our approach DISSECT as it disentangles simultaneous explanations via concept traversals.

4 EXPERIMENTS

3D Shapes. We first use 3D Shapes [7] purely for validation and demonstration purposes due to the controllability of all its factors. It is a synthetic dataset available under Apache License 2.0 composed of 480K 3D shapes procedurally generated from 6 ground-truth factors of variation. These factors are floor hue, wall hue, object hue, scale, shape, and orientation.

SynthDerm. Second, we create a new dataset, SynthDerm (Fig. 2). Real-world characteristics of melanoma skin lesions in dermatology settings inspire the generation of this dataset [80]. These characteristics include whether the lesion is asymmetrical, its border is irregular or jagged, is unevenly colored, has a diameter more than 0.25 inches, or is evolving in size, shape, or color over time. These qualities are usually referred to as the ABCDE of melanoma [65]. We generate SynthDerm algorithmically by varying several factors: skin tone, lesion shape, lesion size, lesion location (vertical and horizontal), and whether there are surgical markings present. We randomly assign one of the following to the lesion shape: round, asymmetrical, with jagged borders, or multicolored (two different shades of colors overlaid with salt-and-pepper noise). For skin tone values, we simulate Fitzpatrick ratings [20]. Fitzpatrick scale is a commonly used approach to classify the skin by its reaction to sunlight exposure modulated by the density of melanin pigments in the skin. This rating has six values, where 1 represents skin with lowest melanin and 6 represents skin with highest melanin. For our synthetic generation, we consider six base skin tones that similarly resemble different amounts of melanin. We also add a small amount of random noise to the base color to add further variety. SynthDerm includes more than 2,600 64x64 images.

CelebA. We also include the CelebA dataset [44] that is available for non-commercial research purposes. This dataset includes "identities [of celebrities] collected from the Internet" [78], is realistic, and closely resembles real-world settings where the attributes are nuanced and not mutually independent. CelebA includes more than 200K images with 40 annotated face attributes, such as smiling and bangs.

Fitzpatrick Scale Samples Characteristics Fitzpatrick Scale Samples Characteristics I Benign IV III Jagged borders III Asymmetrical with surgical markings VI IIII Larger than 0.25

Figure 2: Illustration of SynthDerm dataset that we algorithmically generated. Fitzpatrick scale of skin classification based on melanin density and corresponding examples in the dataset are visualized.

4.1 BASELINES

We consider several baselines. First, we modify a set of VAEs explicitly designed for disentanglement [8, 11, 29, 41] to incorporate the classifier's signal during their training processes and encourage the generative model to learn latent dimensions that influence the classifier, i.e., learning *Important* CTs. While these approaches are not naturally designed to explain an external classifier, they have been designed to find distinct factors of variation. We refer to these baselines with a **mod** postfix, e.g. β -VAE-mod. Second, we include CSVAE [38] that aims to solve unsupervised learning of features associated with a specific label using a low-dimensional latent subspace that can be independently manipulated. CSVAE, without any modification, is the closest alternative in the literature that tries to discover both *Important* and *Distinct* CTs. Third, we include Explanation by Progressive Exaggeration (EPE) [73], a GAN-based approach that learns to generate one series of counterfactual and realistic samples that change the prediction of f, given data and the classifier's signal. EPE is the most similar baseline to DISSECT in terms of design choices; however, it is not designed to handle distinct CTs. We introduce EPE-mod by modifying EPE to allow learning multiple pathways by making the generator conditional on the CT dimension (more details in §A.1).

4.2 EVALUATION METRICS

This section provides a brief summary of our evaluation metrics. We consider *Importance*, *Realism*, *Distinctness*, *Substitutability*, and *Stability*, which commonly appear as desirable qualities in explainability literature.³ See more in §A.3.

Importance. Explanations should produce the desired outcome from the black-box classifier f. Previous work has referred to this quality using different terms, such as importance [22], compatibility with classifier [73], and classification model consistency [74]. While most previous methods have relied on visual inspection, we introduce a quantitative metric to measure the gradual increase of the target class's posterior probability through a CT. Notably, we compute the correlation between α and $f(I(x,\alpha,k;f))$ introduced in § 3. For brevity, we refer to $f(I(x,\alpha,k;f))$ as $f(\bar{x})$ in the remainder of the paper. We also report the mean-squared error and the Kullback–Leibler (KL) divergence between α and $f(\bar{x})$. We also calculate the performance of f on the counterfactual explanations. Specifically, we replace the test set of real images with their generated counterfactual explanations and quantify the performance of the pre-trained black-box classifier f on the counterfactual test set. Better performance suggests that counterfactual samples are compatible with f and lie on the correct side of the classifier's boundary. Note that Importance scores can be calculated per concept and provide a ranking across concepts, or they can be aggregated to summarize overal performance. See §A.7 for more information about concept ranking using individial concept Importance scores.

Realism. We need the generated samples that form a CT to look realistic to enable users to identify concepts they represent. It means the counterfactual explanations should lie on the data manifold. This quality has been referred to as realism or data consistency [73]. We use Fréchet Inception Distance (FID) [28] as a measure of *Realism*. Additionally, inspired by [18], we train a post hoc classifier that predicts whether a sample is real or generated. Note that it is essential to do this step post hoc and independent from the training procedure because relying on the discriminator's accuracy in an adversarial training framework can be misleading [18].

Distinctness. Another desirable quality for explanations is to represent inputs with non-overlapping concepts, often referred to as diversity [50]. Others have suggested similar properties such as co-

³Eq. 1 encourages Importance, Eq. 5 encourages Realism, Eq. 6 encourages Distinctness, Eq. 2 and Eq. 3 indirectly help with Stability. All the elements of Eq. 7 contribute to improving Substitutability.

Figure 3: Examples from 3D Shapes. EPE and EPE-mod converge to finding the same concept, despite EPE-mod's ability to express multiple pathways to switch classifier outcomes from False to True. DISSECT discovers the two ground-truth concepts: CT_1 flips the floor color to cyan and CT_2 flips the shape color to red.

Table 1: Quantitative results on 3D Shapes. DISSECT performs significantly better or on par with the strongest baselines in all evaluation categories. Modified VAE variants perform poorly in terms of *Importance*, worse than CSVAE, and significantly worse than EPE, EPE-mod, and DISSECT. CSVAE and other VAE variants do not produce high-quality images, thus have poor *Realism* scores; meanwhile, EPE, EPE-mod, and DISSECT generate realistic samples indistinguishable from real images. While the aggregated metrics for *Importance* are useful for discarding VAE baselines with poor performance, they do not show a consistent order across EPE, EPE-mod, and DISSECT. Our approach greatly improves *Distinctness*, especially compared to EPE-mod. EPE is inherently incapable of doing this, and the extension EPE-mod does, but poorly. For the *Substitutability* scores, note the classifier's precision, recall, and accuracy when training on actual data is 100%. (*Some methods only generate samples with $f(\bar{x}) = 0.0$. Correlation with a constant value is undefined.)

	Importance							Realism			Distinctness					Substitutability			Stability	
	↑ R	+ a	⊥KL	⊥MSE	↑ CF	↑ CF	↑ CF	J. Acc	↓ Prec	⊥ Rec	↑ Acc	↑ Prec	↑ Prec	↑ Rec	↑ Rec	↑ Acc	↑ Prec	↑ Rec	↓ CF	↓ Prob
	K	1 1 1	↓ KL	† MOE	Acc	Prec	Rec	↓ Acc	1 FIEC	1 Kec	Acc	(micro)	(macro)	(micro)	(macro)	Sub	Sub	Sub	MSE	JSD
VAE-mod	0.1	0.3	inf	0.42	50.0	0	0	94.9	92.1	99.6	86.3	95.1	95.3	80.6	80.6	14.7	14.2	69.4	0.151	0.0000
β-VAE-mod	0.0	0.0	inf	0.42	50.0	0	0	99.5	99.0	100	90.7	92.2	92.2	91.0	91.0	42.5	8.2	19.8	0.197	0.0000
Annealed-VAE-mod	N/A*	N/A*	inf	0.42	50.0	0	0	100	100	100	34.0	53.2	49.2	1.20	1.2	35.8	14.4	48.1	0.175	0.0000
DIPVAE-mod	0.1	0.5	inf	0.41	52.3	100	4.6	100	100	100	97.2	96.7	96.9	96.5	96.5	19.0	19.0	100	0.127	0.0001
β TCVAE-mod	0.5	0.7	inf	0.42	50.0	0	0	100	100	100	100	100	100	100	100	36.4	21.3	87.3	0.143	0.0000
CSVAE	0.3	0.3	5.5	0.28	64.6	100	29.3	100	100	100	71.4	74.7	76.4	87.2	87.2	47.0	23.8	81.3	19.544	0.0274
EPE	0.8	0.8	1.54	0.09	98.4	100	96.7	50.1	0	0	-		-		-	99.2	95.9	100	0.134	0.0004
EPE-mod	0.9	0.7	2.2	0.08	99.7	100	99.4	49.3	0	0	45.3	49.6	49.8	30.3	30.3	91.0	100	52.5	0.128	0.0002
DISSECT	0.8	0.8	1.61	0.08	98.7	100	97.5	49.3	0	0	100	100	100	100	100	100	99.7	100	0.102	0.0003

herency, meaning examples of a concept should be similar but different from examples of other concepts [22]. To quantify this in a counterfactual setup, we introduce a distinctness measure capturing the performance of a secondary classifier that distinguishes between CTs. We train a classifier post hoc that given a query image x, a generated image x', and K number of CTs, predicts CT_k that has perturbed x to produce x', $k \in \{1, \ldots, K\}$.

Substitutability. The representation of a sample in terms of concepts should preserve relevant information [50, 60]. Previous work has formalized this quality for counterfactual generation contexts through a proxy called substitutability [68]. Substitutability measures an external classifier's performance on real data when it is trained using only synthetic images.⁴ A higher substitutability score suggests that explanations have retained relevant information and are of high quality.

Stability. Explanations should be coherent for similar inputs, a quality known as stability [21, 50, 60]. To quantify stability in counterfactual explanations, we augment the test set with additive random noise to each sample x and produce S randomly augmented copies $x_i^{"}$. Then, we generate counterfactual explanations \bar{x} and $\bar{x}_i^{"}$, respectively. We calculate the mean-squared difference between counterfactual images \bar{x} and $\bar{x}_i^{"}$ and the resulting Jensen Shannon distance (JSD) between the predicted probabilities $f(\bar{x})$ and $f(\bar{x}_i^{"})$.

4.3 Case study I: validating the qualities of concept traversals

Considering 3D Shapes [7], we define an image as "colored correctly" if the shape hue is red or the floor hue is cyan. We train a classifier to detect whether a sample image is "colored correctly" or not. In this synthetic experiment, only these two independent factors contribute to the decision of this classifier. Given a not "colored correctly" query, we would like the algorithm to find a CT related to the shape color and another CT associated with the floor color—two different pathways that lead to switching the classifier outcome.⁵

⁴This metric has been used in other contexts outside of explainability and has been called Classification Accuracy Score (CAS) [62]. CAS is more broadly applicable than Fréchet Inception Distance [28] & Inception Score [67] that are only useful for GAN evaluation.

⁵In this scenario, these two ground-truth concepts do not directly apply to switching the classifier outcome from True to False. For example, if an image has a red shape and a cyan floor, both of these colors need to be changed to switch the classification outcome. We still observe that DISSECT finds CTs that change different combinations of colors, but the baseline methods converge to the same CT. See §A.5.1 for more details.

Figure 4: Examples from SynthDerm comparing DISSECT with the strongest baseline, EPE-mod. We illustrate three queries with different Fitzpatrick ratings [20] and visualize the two most prominent concepts for each technique. We observe that EPE-mod converges on a single concept that only vaguely represents meaningful ground-truth concepts. However, DISSECT successfully finds concepts describing asymmetrical shapes, jagged borders, and uneven colors that align with the ABCDE of melanoma [65]. DISSECT also identifies concepts for surgical markings that spuriously impact the classifier's decisions.

Table 2: Quantitative results on SynthDerm. DISSECT performs consistently best in all categories. For anchoring the *Substitutability* scores, note that the precision, recall, and accuracy of the classifier when training on actual data is 97.7%, 100.0%, and 95.4%, respectively.

		Importance						Realism				Distinctness					Sul	ostitutabil	lity	Stability	
	↑ R	4.0	⊥ KL	⊥ MSE	↑ CF	↑ CF	↑ CF	⊥FID	.l. Acc	⊥ Prec	⊥ Rec	↑ Acc	↑ Prec	↑ Prec	↑ Rec	↑ Rec	↑ Acc	↑ Prec	↑ Rec	↓ CF	↓ Prob
		1 1 1	↓ KL	† MOE	Acc	Prec	Rec	\$14D	↓ Acc	1 FIEC	↓ Kec	Acc	(micro)	(macro)	(micro)	(macro)	Sub	Sub	Sub	MSE	JSD
CSVAE	0.25	0.64	1.78	0.12	86.7	43.9	5.2	52.6	54.6	69.9	16.3	85.1	0	0	0	0	29.9	36.8	55.4	2.318	0.006
EPE	0.87	0.23	inf	0.03	80.7	55.1	86.9	23.8	50.1	0	0	-	-	-	-	-	74.4	83.8	60.7	0.111	0.001
EPE-mod	0.81	0.73	0.92	0.04	95.3	83.9	79.5	24.3	50.0	0	0	85.1	71.1	26.3	0.7	0.7	74.3	83.5	60.7	0.239	
DISSECT	0.92	0.75	0.35	0.02	97.8	92.3	91.1	27.5	50.0	0	0	96.0	96.5	96.5	74.6	74.6	81.0	97.2	64.0	0.338	0.001

Tab. 1 summarizes the quantitative results on 3D Shapes. Most VAE variants perform poorly in terms of *Importance*, CSVAE performs slightly better, and EPE, EPE-mod, and DISSECT perform best. Our results suggest that DISSECT performs similarly to EPE that has been geared explicitly toward exhibiting *Importance* and its extension, EPE-mod. Additionally, DISSECT still keeps *Realism* intact. Also, it notably improves the *Distinctness* of CTs compared to relevant baselines.

Fig. 3 shows the examples illustrating the qualitative results for EPE, EPE-mod, and DISSECT. Our results reveal that EPE converges to finding only one of these concepts. Similarly, both CTs generated by EPE-mod converge to finding the same concept, despite being given the capability to explore two pathways to switch the classifier outcome. However, DISSECT finds the two distinct ground-truth concepts through its two generated CTs. This is further evidence for the necessity of the disentanglement loss to enforce the distinctness of discovered concepts. For brevity, three sample queries are visualized (See more in $\S A.5.1$). Note that given the synthetic nature of this dataset, the progressive paths may not be as informative. Thus, we only visualize the far end of the spectrum, i.e., the example that flips the classification outcome all the way. See $\S 4.5$ for the progressive exaggeration of concepts in a more nuanced experiment.

4.4 Case study II: identifying spurious artifacts

A "high performance" model could learn to make its decisions based on irrelevant features that only happen to correlate with the desired outcome, known as label leakage [85]. One of the applications of DISSECT is to uncover such spurious concepts and allow probing a black-box classifier. Motivated by real-world examples that revealed classifier dependency on surgical markings in identifying melanoma [86], we design this experiment. Given the synthetic nature of SynthDerm and how it has been designed based on real-world characteristics of melanoma [65, 80], each sample has a deterministic label of melanoma or benign. If the image is asymmetrical, has jagged borders, has different colors represented by salt-and-pepper noise, or has a large diameter (i.e., does not fit in a 40×40 square), the sample is melanoma. Otherwise, the image represents the benign class. Similar to in-situ dermatology images, melanoma samples have surgical markings more frequently than benign samples. We train a classifier to distinguish melanoma vs. benign lesion images.

Given a benign query, we would like to produce counterfactual explanations that depict *how* to modify the input sample to change its class membership. We want DISSECT to find CTs that disentangle meaningful characteristics of melanoma identification in terms of color, texture, or shape [65], and identify potential spurious artifacts that impact the classifier's predictions.

Tab. 2 summarizes the quantitative results on SynthDerm. Our method performs consistently well across all the metrics, significantly boosting *Distinctness* and *Substitutability* scores and making meaningful improvements on *Importance* scores. Our approach has higher performance compared

Figure 5: Examples from CelebA. A biased classifier has been trained to predict smile probability, where a training dataset was sub-sampled so that smiling co-occurs only with "bangs" and "blond hair" attributes. EPE does not support multiple CTs. EPE-mod converges on the same concept, despite having the ability to express various pathways to change $f(\bar{x})$ through CT_1 and CT_2 . However, DISSECT discovers distinct pathways: CT_1 mainly changes hair color to blond, and CT_2 does not alter hair color but tries to add bangs.

Table 3: Quantitative results on CelebA. DISSECT performs better than or on par with the baselines in all categories. Notably, DISSECT greatly improves the *Distinctness* of CTs and achieves a higher *Realism* score, suggesting disentangling CTs does not diminish the quality of generated images and may even improve them. The classifier's precision, recall, accuracy when training on actual data is 95.4%, 98.6%, 92.7%, respectively.

		Importance						Realism				Distinctness					Su	bstitutabil	Stability		
	↑ R	$\uparrow \rho$	↓KL	↓ MSE	↑ CF Acc	↑ CF Prec	↑ CF Rec	↓ FID	↓ Acc	↓ Prec	↓ Rec	↑ Acc	↑ Prec (micro)	↑ Prec (macro)	↑ Rec (micro)	↑ Rec (macro)	↑ Acc Sub	↑ Prec Sub	↑ Rec Sub	↓ CF MSE	↓ Prob JSD
CSVAE	0.00	0.00	1.25	0.284	50.2	50.2	34.1	99.7	100	99.5	199.4	15.1	0.0	0.0	0.0	0.0	52.8	53.0	98.6	23.722	0.039
EPE	0.85	0.91	0.28	0.060	99.2	99.9	98.5	13.2	49.9	32.0	0.3	-	-	-	-	-	93.0	95.4	91.2	0.411	0.003
EPE-mod	0.86	0.90	0.21	0.048	99.5	99.7	99.2	13.3	49.3	33.3	0.1	18.7	50.0	50.1	15.2	15.2	91.8	94.8	89.4	0.446	0.004
DISSECT	0.84	0.88	0.19	0.047	99.2	99.8	98.5	11.1	49.2	0.0	0.0	95.0	98.0	98.1	96.1	96.1	91.9	96.9	87.6	0.567	0.005

to EPE-mod and EPE baselines and substantially improves upon CSVAE. Our method's high *Distinctness* and *Substitutability* scores show that DISSECT covers the landscape of potential concepts very well and retains the variety seen in real images strongly better than all the other baselines.

Fig. 4 illustrates a few examples to showcase DISSECT's improvements over the strongest baseline, EPE-mod. EPE-mod converges to finding a single concept that only vaguely represents meaningful ground-truth concepts. However, DISSECT successfully finds concepts describing asymmetrical shapes, jagged borders, and uneven colors that align with ABCDE of melanoma [65]. DISSECT also identifies surgical markings as a spurious concept impacting the classifier's decisions. Overall, the qualitative results show that DISSECT uncovers several critical blind spots of baselines.

4.5 CASE STUDY III: IDENTIFYING BIASES

Another potential use case of DISSECT is to identify biases that might need to be rectified. Since our approach does not depend on predefined user concepts, it may help discover unkwown biases. We design an experiment to test DISSECT in such a setting. We sub-sample CelebA to create a training dataset such that smiling correlates with "blond hair" and "bangs" attributes. In particular, positive samples either have blond hair or have bangs, and negative examples are all dark-haired and do not have bangs. We use this dataset to train a purposefully biased classifier. We employ DISSECT to generate two CTs. Fig. 5 shows the qualitative results, which depict that DISSECT automatically discovers the two biases, which other techniques fail to do. Tab. 3 summarizes the quantitative results that replicate our finding from Tab. 1 in § 4.3 and Tab. 2 in § 4.4 in a real-world dataset, confirming that DISSECT quantitatively outperforms all the other baselines in *Distinctness* without negatively impacting *Importance* or *Realism*.

5 CONCLUDING REMARKS

We present DISSECT that successfully finds multiple distinct concepts by generating a series of realistic-looking, counterfactually generated samples that gradually traverse a classifier's decision boundary. We validate DISSECT via quantitative and qualitative experiments, showing significant improvement over prior methods. Mirroring natural human reasoning for explainability [3, 4, 6, 83], our method provides additional checks-and-balances for practitioners to probe a trained model prior to deployment, especially in high-stakes tasks. DISSECT helps identify whether the model-undertest reflects practitioners' domain knowledge and discover biases not previously known to users.

One avenue for future explainability work is extending earlier theories [45, 71] that obtain disentanglement guarantees. While DISSECT uses an unsupervised approach for concepts discovery, it is possible to modify the training procedure and the concept disentangler network to allow for concept supervision, which can be another avenue for future work. Furthermore, extending this technique to domains beyond visual data such as time series or text-based input can broaden this work's impact. While we provide an extensive list of qualitative examples in the Appendix, human-subject studies to validate that CTs exhibit semantically meaningful attributes could further strengthen our findings.

6 ETHICS STATEMENT

We emphasize that our proposed method does not guarantee finding all the biases of a classifier, nor ensures semantic meaningfulness across all found concepts. Additionally, it should not replace procedures for promoting transparency in model evaluation such as model cards [51]; instead, we recommend it be used in tandem. We also acknowledge the limitations for Fitzpatrick ratings used in SynthDerm dataset in capturing variability, especially for darker skin tones [59, 77], and would like to consider other ratings for future.

7 REPRODUCIBILITY STATEMENT

The code for all the models and metrics is publicly available at https://github.com/asmadotgh/dissect.Additionally, we released the new dataset, which is publicly available at https://affect.media.mit.edu/dissect/synthderm. See §A.3.6 and §A.4 for additional details about evaluation metrics, experiment setup, and hyperparameter selection.

ACKNOWLEDGMENTS

We thank Ardavan Saeedi, David Sontag, Zachary Lipton, Weiwei Pan, Finale Doshi-Velez, Emily Denton, Matthew Groh, Josh Belanich, James Wexler, Tom Murray, Kree Cole-Mclaughlin, Kimberly Wilber, Amirata Ghorbani, and Sonali Parbhoo for insightful discussions, Kayhan Batmanghelich and Sumedha Singla for the baseline open-source code, and MIT Media Lab Consortium for supporting this research.

REFERENCES

- [1] Julius Adebayo, Justin Gilmer, Michael Muelly, Ian Goodfellow, Moritz Hardt, and Been Kim. Sanity checks for saliency maps. In *Advances in Neural Information Processing Systems*, pp. 9505–9515, 2018. 1, 3
- [2] Martin Arjovsky, Soumith Chintala, and Léon Bottou. Wasserstein generative adversarial networks. In *International conference on machine learning*, pp. 214–223. PMLR, 2017. 4
- [3] Maximilian Augustin, Alexander Meinke, and Matthias Hein. Adversarial robustness on inand out-distribution improves explainability. *arXiv* preprint arXiv:2003.09461, 2020. 2, 9
- [4] Sarah R Beck, Kevin J Riggs, and Sarah L Gorniak. Relating developments in children's counterfactual thinking and executive functions. *Thinking & reasoning*, 15(4):337–354, 2009.
- [5] David Berthelot, Thomas Schumm, and Luke Metz. Began: Boundary equilibrium generative adversarial networks. *arXiv preprint arXiv:1703.10717*, 2017. 4
- [6] Daphna Buchsbaum, Sophie Bridgers, Deena Skolnick Weisberg, and Alison Gopnik. The power of possibility: Causal learning, counterfactual reasoning, and pretend play. *Philosophical Transactions of the Royal Society B: Biological Sciences*, 367(1599):2202–2212, 2012. 2,
- [7] Chris Burgess and Hyunjik Kim. 3D shapes dataset, 2018. URL https://github.com/deepmind/3dshapes-dataset. 2, 5, 7
- [8] Christopher P Burgess, Irina Higgins, Arka Pal, Loic Matthey, Nick Watters, Guillaume Desjardins, and Alexander Lerchner. Understanding disentangling in beta-VAE. Advances in neural information processing systems: Workshop on Learning Disentangled Representations, 2017. 5, 6, 15
- [9] Carrie J Cai, Emily Reif, Narayan Hegde, Jason Hipp, Been Kim, Daniel Smilkov, Martin Wattenberg, Fernanda Viegas, Greg S Corrado, Martin C Stumpe, et al. Human-centered tools for coping with imperfect algorithms during medical decision-making. In *Proceedings of the 2019 CHI Conference on Human Factors in Computing Systems*, pp. 1–14, 2019. 2, 3
- [10] Runjin Chen, Hao Chen, Jie Ren, Ge Huang, and Quanshi Zhang. Explaining neural networks semantically and quantitatively. In *Proceedings of the IEEE/CVF International Conference on Computer Vision*, pp. 9187–9196, 2019. 3

- [11] Tian Qi Chen, Xuechen Li, Roger B Grosse, and David K Duvenaud. Isolating sources of disentanglement in variational autoencoders. In *Advances in neural information processing systems*, pp. 2610–2620, 2018. 4, 5, 6, 15
- [12] Xi Chen, Yan Duan, Rein Houthooft, John Schulman, Ilya Sutskever, and Pieter Abbeel. Info-GAN: Interpretable representation learning by information maximizing generative adversarial nets. In *Advances in neural information processing systems*, pp. 2172–2180, 2016. 1, 3, 5
- [13] Henriette Cramer, Jean Garcia-Gathright, Aaron Springer, and Sravana Reddy. Assessing and addressing algorithmic bias in practice. *Interactions*, 25(6):58–63, 2018. 1
- [14] Emily Denton, Ben Hutchinson, Margaret Mitchell, and Timnit Gebru. Detecting bias with generative counterfactual face attribute augmentation, 2019. 1, 3
- [15] Amit Dhurandhar, Pin-Yu Chen, Ronny Luss, Chun-Chen Tu, Paishun Ting, Karthikeyan Shanmugam, and Payel Das. Explanations based on the missing: Towards contrastive explanations with pertinent negatives. In *Advances in neural information processing systems*, pp. 592–603, 2018.
- [16] Finale Doshi-Velez and Been Kim. Towards a rigorous science of interpretable machine learning. *arXiv preprint arXiv:1702.08608*, 2017. 1
- [17] Michael Downs, Jonathan L Chu, Yaniv Yacoby, Finale Doshi-Velez, and Weiwei Pan. Cruds: Counterfactual recourse using disentangled subspaces. *ICML Workshop on Human Interpretability in Machine Learning*, 2020. 2, 16
- [18] Yanai Elazar and Yoav Goldberg. Adversarial removal of demographic attributes from text data. In *Conference on Empirical Methods in Natural Language Processing*, pp. 11–21, 2018. 6, 20
- [19] Dumitru Erhan, Yoshua Bengio, Aaron Courville, and Pascal Vincent. Visualizing higher-layer features of a deep network. *University of Montreal*, 1341(3):1, 2009. 1, 2
- [20] Thomas B Fitzpatrick. The validity and practicality of sun-reactive skin types i through vi. *Archives of dermatology*, 124(6):869–871, 1988. 5, 8
- [21] Amirata Ghorbani, Abubakar Abid, and James Zou. Interpretation of neural networks is fragile. In *Proceedings of the AAAI Conference on Artificial Intelligence*, volume 33, pp. 3681–3688, 2019. 2, 7, 20
- [22] Amirata Ghorbani, James Wexler, James Y Zou, and Been Kim. Towards automatic concept-based explanations. In *Advances in Neural Information Processing Systems*, volume 32, 2019. 2, 3, 6, 7, 19, 20
- [23] Alyssa Glass, Deborah L McGuinness, and Michael Wolverton. Toward establishing trust in adaptive agents. In *Proceedings of the 13th international conference on Intelligent user interfaces*, pp. 227–236, 2008. 1
- [24] Ian Goodfellow, Jean Pouget-Abadie, Mehdi Mirza, Bing Xu, David Warde-Farley, Sherjil Ozair, Aaron Courville, and Yoshua Bengio. Generative adversarial nets. In *Advances in neural information processing systems*, pp. 2672–2680, 2014. 4, 17
- [25] Yash Goyal, Uri Shalit, and Been Kim. Explaining classifiers with causal concept effect (CaCE). arXiv preprint arXiv:1907.07165, 2019. 3
- [26] Yash Goyal, Ziyan Wu, Jan Ernst, Dhruv Batra, Devi Parikh, and Stefan Lee. Counterfactual visual explanations. In *International Conference on Machine Learning*, pp. 2376–2384, 2019.
- [27] Ishaan Gulrajani, Faruk Ahmed, Martin Arjovsky, Vincent Dumoulin, and Aaron Courville. Improved training of wasserstein gans. *arXiv preprint arXiv:1704.00028*, 2017. 4
- [28] Martin Heusel, Hubert Ramsauer, Thomas Unterthiner, Bernhard Nessler, and Sepp Hochreiter. Gans trained by a two time-scale update rule converge to a local nash equilibrium. In *Advances in neural information processing systems*, pp. 6626–6637, 2017. 6, 7, 19, 20
- [29] Irina Higgins, Loic Matthey, Arka Pal, Christopher Burgess, Xavier Glorot, Matthew Botvinick, Shakir Mohamed, and Alexander Lerchner. beta-VAE: Learning basic visual concepts with a constrained variational framework. *International Conference on Learning Representations*, 2(5):6, 2017. 1, 3, 4, 5, 6, 15

- [30] Sarthak Jain and Byron C Wallace. Attention is not explanation. In *Conference of the North American Chapter of the Association for Computational Linguistics: Human Language Technologies*, volume 1, pp. 3543–3556, 2019. 1
- [31] Jeya Vikranth Jeyakumar, Joseph Noor, Yu-Hsi Cheng, Luis Garcia, and Mani Srivastava. How can i explain this to you? an empirical study of deep neural network explanation methods. *Advances in Neural Information Processing Systems*, 33, 2020. 2
- [32] Shalmali Joshi, Oluwasanmi Koyejo, Warut Vijitbenjaronk, Been Kim, and Joydeep Ghosh. Towards realistic individual recourse and actionable explanations in black-box decision making systems. *arXiv preprint arXiv:1907.09615*, 2019. 1, 3
- [33] Rajiv Khanna, Been Kim, Joydeep Ghosh, and Sanmi Koyejo. Interpreting black box predictions using Fisher kernels. In *International Conference on Artificial Intelligence and Statistics*, pp. 3382–3390, 2019. 1, 3
- [34] Been Kim, Cynthia Rudin, and Julie A Shah. The bayesian case model: A generative approach for case-based reasoning and prototype classification. In *Advances in neural information processing systems*, pp. 1952–1960, 2014. 1, 3
- [35] Been Kim, Martin Wattenberg, Justin Gilmer, Carrie Cai, James Wexler, Fernanda Viegas, et al. Interpretability beyond feature attribution: Quantitative testing with concept activation vectors (TCAV). In *International Conference on Machine Learning*, pp. 2673–2682, 2018. 1, 2, 3
- [36] Hyunjik Kim and Andriy Mnih. Disentangling by factorising. In *International Conference on Machine Learning*, pp. 2654–2663, 2018. 1, 3
- [37] Diederik P Kingma and Jimmy Ba. Adam: A method for stochastic optimization. *International Conference on Learning Representations*, 2015. 19
- [38] Jack Klys, Jake Snell, and Richard Zemel. Learning latent subspaces in variational autoencoders. In *Proceedings of the 32nd International Conference on Neural Information Processing Systems*, pp. 6445–6455, 2018. 3, 4, 5, 6, 16
- [39] Pang Wei Koh and Percy Liang. Understanding black-box predictions via influence functions. In *International Conference on Machine Learning*, volume 70, pp. 1885–1894, 2017. 1, 3
- [40] Tejas D Kulkarni, William F Whitney, Pushmeet Kohli, and Josh Tenenbaum. Deep convolutional inverse graphics network. In *Advances in neural information processing systems*, pp. 2539–2547, 2015.
- [41] Abhishek Kumar, Prasanna Sattigeri, and Avinash Balakrishnan. Variational inference of disentangled latent concepts from unlabeled observations. In *International Conference on Learning Representations*, 2018. URL https://openreview.net/forum?id=H1kG7GZAW. 4, 5, 6, 15
- [42] Chun-Liang Li, Wei-Cheng Chang, Yu Cheng, Yiming Yang, and Barnabás Póczos. Mmd gan: Towards deeper understanding of moment matching network. arXiv preprint arXiv:1705.08584, 2017. 4
- [43] Zinan Lin, Kiran Thekumparampil, Giulia Fanti, and Sewoong Oh. InfoGAN-CR and ModelCentrality: Self-supervised model training and selection for disentangling GANs. In Hal Daumé III and Aarti Singh (eds.), Proceedings of the 37th International Conference on Machine Learning, volume 119 of Proceedings of Machine Learning Research, pp. 6127–6139. PMLR, 13–18 Jul 2020. URL http://proceedings.mlr.press/v119/lin20e.html. 5
- [44] Ziwei Liu, Ping Luo, Xiaogang Wang, and Xiaoou Tang. Deep learning face attributes in the wild. In *IEEE international conference on computer vision*, pp. 3730–3738, 2015. 2, 5
- [45] Francesco Locatello, Stefan Bauer, Mario Lucic, Gunnar Raetsch, Sylvain Gelly, Bernhard Schölkopf, and Olivier Bachem. Challenging common assumptions in the unsupervised learning of disentangled representations. In *International Conference on Machine Learning*, pp. 4114–4124, 2019. 1, 3, 5, 9, 15, 22
- [46] Francesco Locatello, Michael Tschannen, Stefan Bauer, Gunnar Rätsch, Bernhard Schölkopf, and Olivier Bachem. Disentangling factors of variations using few labels. In *International Conference on Learning Representations*, 2019. 3

- [47] Scott M Lundberg and Su-In Lee. A unified approach to interpreting model predictions. In *Advances in neural information processing systems*, 2017. 1, 2, 3
- [48] Ronny Luss, Pin-Yu Chen, Amit Dhurandhar, Prasanna Sattigeri, Yunfeng Zhang, Karthikeyan Shanmugam, and Chun-Chen Tu. Leveraging latent features for local explanations. In *Proceedings of the 27th ACM SIGKDD Conference on Knowledge Discovery & Data Mining*, pp. 1139–1149, 2021. 3
- [49] Charles T Marx, Richard Lanas Phillips, Sorelle A Friedler, Carlos Scheidegger, and Suresh Venkatasubramanian. Disentangling influence: Using disentangled representations to audit model predictions. *arXiv* preprint arXiv:1906.08652, 2019. 1
- [50] David Alvarez Melis and Tommi Jaakkola. Towards robust interpretability with self-explaining neural networks. In *Advances in Neural Information Processing Systems*, pp. 7775–7784, 2018. 2, 6, 7, 20
- [51] Margaret Mitchell, Simone Wu, Andrew Zaldivar, Parker Barnes, Lucy Vasserman, Ben Hutchinson, Elena Spitzer, Inioluwa Deborah Raji, and Timnit Gebru. Model cards for model reporting. In *Proceedings of the conference on fairness, accountability, and transparency*, pp. 220–229, 2019. 10
- [52] Takeru Miyato and Masanori Koyama. cGANs with projection discriminator. In *International Conference on Learning Representations*, 2018. URL https://openreview.net/forum?id=ByS1VpgRZ. 3, 4, 17
- [53] Takeru Miyato, Toshiki Kataoka, Masanori Koyama, and Yuichi Yoshida. Spectral normalization for generative adversarial networks. arXiv preprint arXiv:1802.05957, 2018. 4
- [54] Ramaravind K Mothilal, Amit Sharma, and Chenhao Tan. Explaining machine learning classifiers through diverse counterfactual explanations. In *Proceedings of the 2020 Conference on Fairness, Accountability, and Transparency*, pp. 607–617, 2020. 2
- [55] Anh Nguyen, Jeff Clune, Yoshua Bengio, Alexey Dosovitskiy, and Jason Yosinski. Plug & play generative networks: Conditional iterative generation of images in latent space. In *Proceedings* of the IEEE Conference on Computer Vision and Pattern Recognition, pp. 4467–4477, 2017. 4
- [56] Augustus Odena, Christopher Olah, and Jonathon Shlens. Conditional image synthesis with auxiliary classifier GANs. In *International Conference on Machine Learning*, volume 70, pp. 2642–2651, 2017. 3
- [57] Jose Oramas, Kaili Wang, and Tinne Tuytelaars. Visual explanation by interpretation: Improving visual feedback capabilities of deep neural networks. In *International Conference on Learning Representations*, 2018. 3
- [58] Deepak Pathak, Philipp Krahenbuhl, Jeff Donahue, Trevor Darrell, and Alexei A Efros. Context encoders: Feature learning by inpainting. In *Proceedings of the IEEE conference on computer vision and pattern recognition*, pp. 2536–2544, 2016. 4
- [59] Latrice C Pichon, Hope Landrine, Irma Corral, Yongping Hao, Joni A Mayer, and Katherine D Hoerster. Measuring skin cancer risk in african americans: is the fitzpatrick skin type classification scale culturally sensitive. *Ethn Dis*, 20(2):174–179, 2010. 10
- [60] Gregory Plumb, Maruan Al-Shedivat, Ángel Alexander Cabrera, Adam Perer, Eric Xing, and Ameet Talwalkar. Regularizing black-box models for improved interpretability. *Advances in Neural Information Processing Systems*, 33, 2020. 2, 7, 20
- [61] Danish Pruthi, Mansi Gupta, Bhuwan Dhingra, Graham Neubig, and Zachary C Lipton. Learning to deceive with attention-based explanations. In *Proceedings of the 58th Annual Meeting of the Association for Computational Linguistics*, pp. 4782–4793, 2020. 1
- [62] Suman Ravuri and Oriol Vinyals. Classification accuracy score for conditional generative models. In Advances in Neural Information Processing Systems, volume 32, pp. 12268–12279. Curran Associates, Inc., 2019. URL https://proceedings.neurips.cc/paper/2019/file/fcf55a303b71b84d326fb1d06e332a26-Paper.pdf. 7, 20
- [63] Ali Razavi, Aaron van den Oord, and Oriol Vinyals. Generating diverse high-fidelity images with vq-vae-2. In Advances in Neural Information Processing Systems, volume 32. Curran Associates, Inc., 2019. URL https://proceedings.neurips.cc/paper/2019/file/5f8e2fa1718d1bbcadf1cd9c7a54fb8c-Paper.pdf. 4

- [64] JH Rick Chang, Chun-Liang Li, Barnabas Poczos, BVK Vijaya Kumar, and Aswin C Sankaranarayanan. One network to solve them all-solving linear inverse problems using deep projection models. In *Proceedings of the IEEE International Conference on Computer Vision*, pp. 5888–5897, 2017. 4
- [65] Darrell S Rigel, Robert J Friedman, Alfred W Kopf, and David Polsky. Abcde—an evolving concept in the early detection of melanoma. *Archives of dermatology*, 141(8):1032–1034, 2005. 5, 8, 9
- [66] Mihaela Rosca, Balaji Lakshminarayanan, David Warde-Farley, and Shakir Mohamed. Variational approaches for auto-encoding generative adversarial networks. *arXiv* preprint arXiv:1706.04987, 2017. 4
- [67] Tim Salimans, Ian J Goodfellow, Wojciech Zaremba, Vicki Cheung, Alec Radford, and Xi Chen. Improved techniques for training GANs. In NIPS, 2016. 7, 19, 20
- [68] Pouya Samangouei, Ardavan Saeedi, Liam Nakagawa, and Nathan Silberman. ExplainGAN: Model explanation via decision boundary crossing transformations. In *European Conference on Computer Vision*, pp. 666–681, 2018. 1, 2, 3, 7, 20
- [69] Alberto Santamaria-Pang, James Kubricht, Aritra Chowdhury, Chitresh Bhushan, and Peter Tu. Towards emergent language symbolic semantic segmentation and model interpretability. In International Conference on Medical Image Computing and Computer-Assisted Intervention, pp. 326–334. Springer, 2020. 2
- [70] Sofia Serrano and Noah A Smith. Is attention interpretable? In *Proceedings of the 57th Annual Meeting of the Association for Computational Linguistics*, pp. 2931–2951, 2019. 1
- [71] Rui Shu, Yining Chen, Abhishek Kumar, Stefano Ermon, and Ben Poole. Weakly supervised disentanglement with guarantees. In *International Conference on Learning Representations*, 2020. URL https://openreview.net/forum?id=HJqSwyBKvr. 3, 9, 15, 22
- [72] Wilson Silva, Alexander Poellinger, Jaime S Cardoso, and Mauricio Reyes. Interpretability-guided content-based medical image retrieval. In *International Conference on Medical Image Computing and Computer-Assisted Intervention*, pp. 305–314. Springer, 2020. 2
- [73] Sumedha Singla, Brian Pollack, Junxiang Chen, and Kayhan Batmanghelich. Explanation by progressive exaggeration. In *International Conference on Learning Representations*, 2020. URL https://openreview.net/forum?id=H1xFWgrFPS. 1, 2, 3, 4, 6, 17, 19, 21
- [74] Sumedha Singla, Brian Pollack, Stephen Wallace, and Kayhan Batmanghelich. Explaining the black-box smoothly-a counterfactual approach. arXiv preprint arXiv:2101.04230, 2021. 2, 6, 19
- [75] Leon Sixt, Maximilian Granz, and Tim Landgraf. When explanations lie: Why modified bp attribution fails. *arXiv preprint arXiv:1912.09818*, 2019. 3
- [76] Daniel Smilkov, Nikhil Thorat, Been Kim, Fernanda Viégas, and Martin Wattenberg. Smooth-Grad: Removing noise by adding noise. *ICML Workshop on Visualization for Deep Learning*, 2017. 1, 2
- [77] Marilyn S Sommers, Jamison D Fargo, Yadira Regueira, Kathleen M Brown, Barbara L Beacham, Angela R Perfetti, Janine S Everett, and David J Margolis. Are the fitzpatrick skin phototypes valid for cancer risk assessment in a racially and ethnically diverse sample of women? *Ethnicity & disease*, 29(3):505, 2019. 10
- [78] Yi Sun, Yuheng Chen, Xiaogang Wang, and Xiaoou Tang. Deep learning face representation by joint identification-verification. In *Proceedings of the 27th International Conference on Neural Information Processing Systems-Volume 2*, pp. 1988–1996, 2014. 5
- [79] Mukund Sundararajan, Ankur Taly, and Qiqi Yan. Axiomatic attribution for deep networks. In *International Conference on Machine Learning*, volume 70, pp. 3319–3328, 2017. 1, 2, 3
- [80] Hensin Tsao, Jeannette M Olazagasti, Kelly M Cordoro, Jerry D Brewer, Susan C Taylor, Jeremy S Bordeaux, Mary-Margaret Chren, Arthur J Sober, Connie Tegeler, Reva Bhushan, et al. Early detection of melanoma: reviewing the abcdes. *Journal of the American Academy of Dermatology*, 72(4):717–723, 2015. 5, 8
- [81] Aaron van den Oord, Oriol Vinyals, and Koray Kavukcuoglu. Neural discrete representation learning. In *Proceedings of the 31st International Conference on Neural Information Processing Systems*, pp. 6309–6318, 2017. 4

- [82] Sandra Wachter, Brent Mittelstadt, and Chris Russell. Counterfactual explanations without opening the black box: Automated decisions and the gdpr. *Harv. JL & Tech.*, 31:841, 2017. 1
- [83] Deena S Weisberg and Alison Gopnik. Pretense, counterfactuals, and bayesian causal models: Why what is not real really matters. *Cognitive science*, 37(7):1368–1381, 2013. 2, 9
- [84] Sarah Wiegreffe and Yuval Pinter. Attention is not not explanation. In *Proceedings of the 2019 Conference on Empirical Methods in Natural Language Processing and the 9th International Joint Conference on Natural Language Processing (EMNLP-IJCNLP)*, pp. 11–20, 2019. 1
- [85] Jenna Wiens, Suchi Saria, Mark Sendak, Marzyeh Ghassemi, Vincent X Liu, Finale Doshi-Velez, Kenneth Jung, Katherine Heller, David Kale, Mohammed Saeed, et al. Do no harm: A roadmap for responsible machine learning for health care. *Nature medicine*, pp. 1–4, 2019.
- [86] Julia K Winkler, Christine Fink, Ferdinand Toberer, Alexander Enk, Teresa Deinlein, Rainer Hofmann-Wellenhof, Luc Thomas, Aimilios Lallas, Andreas Blum, Wilhelm Stolz, et al. Association between surgical skin markings in dermoscopic images and diagnostic performance of a deep learning convolutional neural network for melanoma recognition. *JAMA dermatology*, 155(10):1135–1141, 2019. 2, 8
- [87] Chih-Kuan Yeh, Joon Kim, Ian En-Hsu Yen, and Pradeep K Ravikumar. Representer point selection for explaining deep neural networks. In *Advances in neural information processing systems*, 2018. 1, 3
- [88] Junbo Zhao, Michael Mathieu, and Yann LeCun. Energy-based generative adversarial network. arXiv preprint arXiv:1609.03126, 2016. 4
- [89] Jun-Yan Zhu, Taesung Park, Phillip Isola, and Alexei A Efros. Unpaired image-to-image translation using cycle-consistent adversarial networks. In *Proceedings of the IEEE international conference on computer vision*, pp. 2223–2232, 2017. 4

A APPENDIX

A.1 BASELINES

A.1.1 BASELINE 1: MULTI-MODAL EXPLAINABILITY THROUGH VAE-BASED DISENTANGLEMENT

Disentanglement approaches have demonstrated practical success in learning representations that correspond to factors for variation in data [71], though some gaps between theory and practice remain [45]. However, the extent to which these techniques can aid post hoc explainability in conjunction with an external model is not well understood. Thus, we consider a set of baseline approaches based on VAEs explicitly designed for disentanglement: β -VAE [29], Annealed-VAE [8], β -TCVAE [11], and DIPVAE [41]. We extend each of them to incorporate the classifier's signal during their training processes for a fair comparison with DISSECT. Intuitively speaking, this encourages the generative model to learn latent dimensions that could influence the classifier, i.e., learning *Influential* CTs. Note that it is necessary to also cover data generative factors that are independent of the external classifier. This means that, along with having a good quality reconstruction and high likelihood, we need to promote sparsity in sensitivity of the external classifier to the latent dimensions of the generative model.

More formally, consider a vanilla VAE that has an encoder e_{θ} with parameters θ , a decoder d_{ϕ} with parameters ϕ , and the M-dimensional latent code z with prior distribution p(z). Recall that x denotes the input sample. The objective of a VAE is to minimize the loss:

$$\mathcal{L}_{\theta,\phi}^{\text{vanilla VAE}} = -\mathbb{E}_{z \sim e_{\theta}(z|x)}[\log d_{\phi}(x|z)] + \mathbb{KL}(e_{\theta}(z|x)||p(z)).$$

We introduce an additional loss term for incorporating the black-box classifier's signal: $1/K\sum_{k=1}^{K} \partial f(x)/\partial z_k$. We impose this only for the first K dimensions in the latent space⁶,

⁶Without loss of generality, the additional term can be applied to the first K dimensions, and there is no need to consider $\binom{K}{M}$ potential selections.

in other words, the number of desired CTs, $K \leq M$. Minimizing this term provides CT_ks, $k \in \{1, 2, ..., K\}$, with negative $\partial f(x)/\partial z_k$, with a high $|\partial f(x)/\partial z_k|$. The final loss is:

$$\mathcal{L}_{ heta,\phi} = \mathcal{L}_{ heta,\phi}^{ ext{vanilla VAE}} + \lambda * rac{\sum_{k=1}^{K} \partial f(x) / \partial z_k}{K},$$

where λ is a hyper-parameter. We apply this modification to the four aforementioned VAE-based approaches and refer to them with a -mod postfix, e.g. β -VAE-mod.⁷

Development process. To promote discovering *Important* CTs, we introduced $\mathcal{L}_{\text{aux}} = \frac{\sum_{d=1}^K \partial f(x)/\partial z_d}{K}$, which incorporated the directional derivative of f with respect to the latent dimensions of interest into the loss function of VAE. Despite experimentation with many variants of \mathcal{L}_{aux} , we observed two common themes.

First, a monotonic increase of $f(\bar{x})$ through traversing one latent dimension and keeping the rest static was hardly achieved. Second, while the purpose of \mathcal{L}_{aux} was to promote exerting *Importance* only in the first K dimensions of the latent space, $\partial f(x)/\partial z_d$ for $d\in\{K+1,K+2,\cdots,M\}$ were impacted similarly. Having strongly correlated dimensions is a failure in achieving the very goal of disentanglement approaches. Table 4 summarizes a subset of the variants of \mathcal{L}_{aux} studied.

Table 4: Summary of a subset of \mathcal{L}_{aux} iterations. The development goal is to make the first K dimensions of the latent space *Important*. In some iterations, we encouraged the remaining M-K dimensions not to be *Important* to reduce potential correlation across latent dimensions.

```
 \begin{array}{c|c} \mathcal{L}_{\text{aux}} & \mathcal{L}_{\text{dis}} \\ \hline 1 & \frac{\sum_{k=1}^{K} \partial f(x)/\partial z_{k}}{K} \\ 2 & \frac{\sum_{k=1}^{K} \partial f(x)/\partial z_{k}}{K} + \frac{\sum_{d=K+1}^{M} |\partial f(x)/\partial z_{d}|}{M-K} \\ 3 & \frac{\sum_{k=1}^{K} \partial f(x)/\partial z_{k}}{K} + \frac{\sum_{d=K+1}^{M} |\partial f(x)/\partial z_{d}|^{2}}{M-K} \\ 4 & \frac{\sum_{d=K+1}^{M} |\partial f(x)/\partial z_{d}|}{M-K} \\ 5 & \frac{\sum_{d=K+1}^{M} |\partial f(x)/\partial z_{d}|^{2}}{M-K} \\ 6 & \frac{\sum_{k,d}^{M} |\partial f(x)/\partial z_{d}|/|\partial f(x)/\partial z_{k}|}{K*(M-K)} \text{ where } k \in \{1,2,\cdots,K\}, d \in \{K+1,K+2,\cdots,M\} \\ 7 & \frac{\sum_{k,d} |\partial g(|\partial f(x)/\partial z_{d}|/|\partial f(x)/\partial z_{k}|)}{K*(M-K)} \text{ where } k \in \{1,2,\cdots,K\}, d \in \{K+1,K+2,\cdots,M\} \end{array}
```

A.1.2 Baseline 2: multi-modal explainability through conditional subspace VAE

Another relevant area of work is conditional generation. In particular, Conditional subspace VAE (CSVAE) is a method aiming to solve unsupervised learning of features associated with a specific label using a low-dimensional latent subspace that can be independently manipulated [38]. CSVAE partitions the latent space into two parts: w learns representations correlated with the label, and z covers the remaining characteristics for data generation. An assumption of independence between z and w is made. To explicitly enforce independence in the learned model, we minimize the mutual information between Y and Z. CSVAE has proven successful in providing counterfactual scenarios to reverse unfavorable decisions of an algorithm, also known as algorithmic recourse [17]. To adjust CSVAE to explain the decision-making of an external classifier f, we treat the predictions of the classifier as the label of interest.

More formally, the generative model can be summarized as:

$$w|y \sim N(\mu_y, \sigma_y^2.I), y \sim Bern(p),$$

$$x|w, z \sim N(d_{\phi_y}(w, z), \sigma_{\epsilon}^2.I), z \sim N(0, \sigma_z^2.I)$$

Conducting inference leads to the following objective function:

⁷We build these baselines on top of the open-sourced implementations provided in https://github.com/google-research/disentanglement_lib under Apache License 2.0.

A.1.3 BASELINE 3: MULTI-MODAL EXPLAINABILITY THROUGH PROGRESSIVE EXAGGERATION

Explanation by Progressive Exaggeration (**EPE**) [73] is a recent successful generative approach that learns to generate one series of counterfactual and realistic samples that change the prediction of f, given data and the classifier's signal. It is particularly relevant to our work as it explicitly optimizes *Influence* and *Realism*. EPE is a type of Generative Adversarial Network (GAN) [24] consisting of a discriminator (D) and a generator (G) that is based on Projection GAN [52]. It incorporates the amount of desired perturbation α on the outcome of f as:

$$\mathcal{L}_{\text{cGAN}}(D) = -\mathbb{E}_{x \sim p_{data}}[\min(0, -1 + D(x, 0))] - \mathbb{E}_{x \sim p_{data}}[\min(0, -1 - D(G(x, \alpha), \alpha))] \quad (8)$$

$$\mathcal{L}_{cGAN}(G) = -\mathbb{E}_{x \sim p_{data}}[D(G(x, \alpha), \alpha)]$$
(9)

A Kullback–Leibler divergence (KL) term in the objective function between the desired perturbation (α) and the achieved one $(f(G(x,\alpha)))$ promotes Importance [73]:

$$\mathcal{L}_f(D,G) = r(D,G(x,\alpha)) + \mathbb{KL}(\alpha|f(G(x,\alpha))), \tag{10}$$

where the first term is the likelihood ratio defined in projection GAN [24], and [73] uses an ordinal-regression parameterization of it.

A reconstruction loss and a cycle loss promote self-consistency in the model, meaning that applying a reverse perturbation or no perturbation should reconstruct the query sample:

$$\mathcal{L}_{\text{rec}}(G) = ||x - G(x, f(x))||_1 \tag{11}$$

$$\mathcal{L}_{\text{cvc}}(G) = ||x - G(G(x, \alpha), f(x))||_{1}. \tag{12}$$

Thus, the overall objective function of EPE is the following:

$$\min_{G} \max_{D} \lambda_{\text{cGAN}} \mathcal{L}_{\text{cGAN}}(D, G) + \lambda_{f} \mathcal{L}_{f}(D, G) + \lambda_{\text{rec}} \mathcal{L}_{\text{rec}}(G) + \lambda_{\text{rec}} \mathcal{L}_{\text{cyc}}(G), \tag{13}$$

where λ_{cGAN} , λ_f , and λ_{rec} are the hyper-parameters.

Note that EPE only finds one pathway to switch the classifier's outcome. We argue that classifiers learned from challenging and realistic datasets will have complex reasoning pathways that could enhance model explainability if revealed. Decomposing this complexity is needed to make reasoning comprehensible for humans. We thus create a more powerful baseline, an EPE-variant, **EPE-mod**. EPE-mod learns multiple pathways by making the generator conditional on another variable: the CT dimension. More formally, EPE-mod updates $G(\cdot,\cdot)$ to $G(\cdot,\cdot,k)$ in Eq. equation 8-equation 12, while Eq. equation 13 remains unchanged. We compare DISSECT to both EPE and EPE-mod.

A.2 DISSECT DETAILS

We build our proposed method on EPE-mod and further promote distinctness across CTs by adding a disentangler network, R. The disentangler is a classifier with K classes. Given a pair of (x, x') images, R tries to predict which $\operatorname{CT}_{k;k\in\{1,\dots,K\}}$ has perturbed query x to produce x'. Note that R can return close to 0 probability for all classes if x' is just a reconstruction of x, indicating no tweaked dimensions. The disentangler also penalizes the generator if any CTs use similar pathways to cross the decision boundary. See the appendix for schematics of our method.

To formalize this, let:

$$\begin{split} \hat{x}_k &= G(x, f(x), k) \\ \bar{x}_k &= G(x, \alpha, k) \\ \tilde{x}_k &= G(\bar{x}_k, f(x), k). \end{split}$$

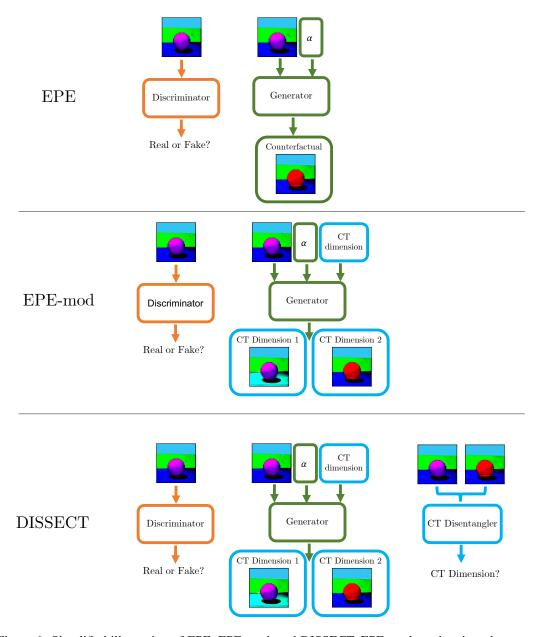


Figure 6: Simplified illustration of EPE, EPE-mod, and DISSECT. EPE-mod can be viewed as an ablated version of DISSECT. Orange, Green, and Blue show elements related to the discriminator, generator, and CT disentangler, respectively. The novelty of DISSECT is the disentanglement components.

Note that \hat{x}_k and \tilde{x}_k are reconstructions of x while \bar{x}_k is perturbed to change the classifier output from f(x) to α . Therefore, x, \bar{x}_k and \tilde{x}_k form a cycle, and k represents CT_k . R(.,.) is the predicted probabilities of the perturbed concept given a pair of examples, which is a vector of size K, where each element is a value in [0,1]. We define the following cross entropy loss that is a function of both R and G:

$$\mathcal{L}_{r}(G,R) = CE(e_{k}, R(x, \bar{x}_{k})) + CE(e_{k}, R(\bar{x}_{k}, \tilde{x}_{k}))$$

$$= -\mathbb{E}_{x \sim p_{data}} \sum_{k=1}^{K} [e_{k} log R(x, \bar{x}_{k}) + e_{k} log R(\bar{x}_{k}, \tilde{x}_{k})]$$
(14)

Here, e_k refers to a one-hot vector of size K where the k-th element is one and the remaining elements are zero. This term enforces R to identify no change when receiving reconstructions of the same image as input and utilizes the cycle and promotes determining the correct dimension when a non-zero change has happened, either increasing or decreasing the outcome of f. In summary, the overall objective function of our method is:

$$\min_{G,R} \max_{D} [\lambda_{\text{cGAN}} \mathcal{L}_{\text{cGAN}}(D,G) + \lambda_{f} \mathcal{L}_{f}(D,G) + \lambda_{\text{rec}} \mathcal{L}_{\text{rec}}(G) + \lambda_{\text{rec}} \mathcal{L}_{\text{cyc}}(G) + \lambda_{r} \mathcal{L}_{r}(G,R)]$$
(15)

For this adversarial min-max optimization, we use the Adam optimizer [37]. See Figure 6 for a for a visualization of DISSECT .We open-source our implementation at https://github.com/asmadotgh/dissect under MIT license, which builds on top of the open-source implementation of EPE [73] ⁸.

A.3 EVALUATION METRICS DETAILS

In this section, we provide more details about the evaluation metrics. First, we provide evidence supporting these criteria as desirable qualities for explainability. Then, we summarize how these qualities have been measured in prior work. Finally, we explain when we can use prior formulation of these metrics as is, and when we need to modify them to make them applicable to the counterfactual explanation case. We justify how these formulations capture the desired criteria.

A.3.1 IMPORTANCE

Motivation. Explanations should produce the desired outcome from the black-box classifier f. Previous work has referred to this quality using different terms, such as importance [22], compatibility with classifier [73], and classification model consistency [74].

Quantification. Most previous methods have relied on visual inspection. Singla et al. [74] have plotted expected outcome from the classifier, against the actual classifier prediction of the generated explanations. Ghorbani et al. [22] have plotted prediction accuracy vs. adding or removal of discovered concepts.

We introduce a quantitative metric to measure the gradual increase of the target class's posterior probability through a CT. Notably, we compute the correlation between α and $f(I(x,\alpha,k;f))$ introduced in § 3. For brevity, we refer to $f(I(x,\alpha,k;f))$ as $f(\bar{x})$ in the remainder of the paper. We also report the mean-squared error and the Kullback–Leibler (KL) divergence between α and $f(\bar{x})$. This is one way to summarize information in the plots used by Singla et al. [74] for *Importance* evaluation.

We also calculate the performance of f on the counterfactual explanations. Specifically, we replace the test set of real images with their generated counterfactual explanations and quantify the performance of the pre-trained black-box classifier f on the counterfactual test set. Better performance suggests that counterfactual samples are compatible with f and lie on the correct side of the classifier's boundary. This is one way to summarize the information in the plots used by Ghorbani et al. [22] for *Importance* evaluation.

A.3.2 REALISM

Motivation. We need the generated samples that form a CT to look realistic to enable users to identify concepts they represent. It means the counterfactual explanations should lie on the data manifold. This quality has been referred to as realism or data consistency [73].

Quantification. A variety of inception scores have perviously been used to quantify visual quality of generated images, such as Fréchet Inception Distance [28] and Inception Score [67].

⁸https://github.com/batmanlab/Explanation_by_Progressive_Exaggeration available under MIT License.

Similar to prior work, we use FID [28]. However, since FID is based on an Inception V3 network trained on ImageNet, it could be a better fit for more realistic data that has similar distribution to ImageNet. This is not the case, especially for 3d Shapes and SynthDerm in our work. Therefore, we include an additional metric inspired by [18]. We train a post hoc classifier that predicts whether a sample is real or generated. We report performance of this classifier as a proxy for *Realism*.

A.3.3 DISTINCTNESS

Motivation. Another desirable quality for explanations is to represent inputs with non-overlapping concepts, often referred to as diversity [50]. Others have suggested similar properties such as coherency, meaning examples of a concept should be similar but different from examples of other concepts [22].

Quantification. To quantify this in a counterfactual generation setup, we introduce a distinctness measure capturing the performance of a secondary classifier that distinguishes between CTs. We train a classifier post hoc that given a query image x and a generated image x' and K number of CTs, predicts CT_k that has perturbed x to produce x', $k \in \{1, ..., K\}$. This

A.3.4 SUBSTITUTABILITY

Motivation. The representation of a sample in terms of concepts should preserve relevant information [50, 60]. Previous work has formalized this quality for counterfactual generation contexts through a proxy called substitutability [68].

Quantification. Substitutability measures an external classifier's performance on real data when it is trained using only synthetic images. This metric has been used in other contexts outside of explainability and has been called Classification Accuracy Score (CAS) [62]. CAS is more broadly applicable than Fréchet Inception Distance [28] & Inception Score [67] that are only useful for GAN evaluation. Furthermore, CAS can reveal information that none of these inception scores successfully capture [62]. A higher substitutability score suggests that explanations have retained relevant information and are of high quality.

We follow Samangouei et al. [68] for formulation of this metric.

A.3.5 STABILITY

Motivation. Explanations should be coherent for similar inputs, a quality known as stability [21, 50, 60].

Quantification. To quantify stability in counterfactual explanations, we augment the test set with additive random noise to each sample x and produce S randomly augmented copies $x_i^{''}$. Then, we generate counterfactual explanations \bar{x} and $\bar{x}_i^{''}$, respectively. We calculate the mean-squared difference between counterfactual images \bar{x} and $\bar{x}_i^{''}$ and the resulting Jensen Shannon distance (JSD) between the predicted probabilities $f(\bar{x})$ and $f(\bar{x}_i^{''})$.

A.3.6 IMPLEMENTATION DETAILS

The VAE-based baselines support continuous values for latent dimensions z_k . Also, we can directly sample latent code values and produce CT_k by keeping z_j ($j \neq k$) constant and monotonically increasing z_k values. However, to calculate the evaluation metrics comparably to EPE, EPE-mod, and DISSECT, we do the following: We encode each query sample using the probabilistic encoder. We set $z_j = \mu_j, j \neq k$ where μ_j is the mean of the fitted Gaussian distribution for z_j . For dimension k, we produce N+1 linearly spaced values between $\mu_p \pm 2 * \sigma_p$, where μ_p and σ_p are the mean and standard deviation of the prior normal distribution, in our case 0.0 and 1.0 respectively. Note that these different values for z_k map out to α , $\alpha \in \{0, \frac{1}{N}, \cdots, 1\}$ in EPE, EPE-mod, and DISSECT models. After this step, calculating all the metrics related to *Importance*, *Realism*, and *Distinctness* is identical across all the models.

Table 5: Summary of hyper-parameter values. Discriminator optimization happens once every D steps. Similarly, generator optimization happens once every G steps. λ_r is specific to DISSECT, and K is specific to EPE-mod and DISSECT. All the remaining parameters are shared across EPE, EPE-mod, and DISSECT. Note that samples used for evaluation are not included in the training process.

•		Prep	processing			T	Evaluation Metrics									
		N	max samples per bin	λ_{cGAN}	λ_{rec}	λ_f	D steps	G steps	batch size	epochs	K	λ_r	max # samples	batch size	epochs	hold-out test ratio
ſ	3D Shapes	3	5,000	1	100	1	1	5	32	300	2	10	10,000	32	10	0.25
İ	SynthDerm	2	1,350	2	100	1	5	1	32	300	5	2	10,000	8	10	0.25
İ	CelebA	10	5,000	1	100	1	1	5	32	300	2	2	10,000	32	10	0.25

A.4 EXPERIMENT SETUP AND HYPER-PARAMETER TUNING DETAILS

Experiments were conducted on an internal compute cluster at authors' institution. Training and evaluation of all models across the three datasets have approximately taken 1000 hours on a combination of Nvidia GPUs including GTX TITAN X, GTX 1080 Ti, RTX 2080 Rev, and Quadro K5200.

We seeded the model's parameters from [73] based on the reported values in their accompanying open-sourced repository. We used the same parameters for 3D Shapes, except for the number of bins, N, used for ordinal regression transformation of the classifier's posterior probability. The largest number of bins that resulted in non-zero samples per bin, 3, was selected. We kept all the parameters shared between EPE, EPE-mod, and DISSECT the same.

Given the experiments' design, we fixed the number of dimensions K in DISSECT and EPE-mod to 2. We experimented with a few values for λ_r , 1, 10, 20, 50. Based on manual inspection after 30k training batches, λ_r was selected. Factors considered for selection included inspecting the perceived quality of generated samples and the learning curves of $\mathcal{L}_{cGAN}(D)$, $\mathcal{L}_{cGAN}(G)$, $\mathcal{L}_{cyc}(G)$, $\mathcal{L}_{rec}(G)$, and $\mathcal{L}_r(G,R)$.

For evaluation, we used a hold-out set including 10K samples. For post hoc evaluation classifiers predicting *Distinctness* and *Realism*, 75% of the samples were used for training, and the results were reported on the remaining 25%. See Table 5 for the summary of the hyper-parameter values.

A.5 ADDITIONAL QUALITATIVE RESULTS

A.5.1 CASE STUDY I

Recall that considering 3D Shapes, we define an image as "colored correctly" if the shape hue is red *or* the floor hue is cyan. Given a not "colored correctly" query, we recover a CT related to the shape color and another CT associated with the floor color—two different pathways leading to switching the classifier outcome for that sample. See Figure 7 for additional qualitative examples where classification outcome is flipped from False to True.

However, these two ground-truth concepts do not directly apply to switching the classifier outcome from True to False in this scenario. For example, if an image has a red shape *and* a cyan floor, both colors need to be changed to switch the classification outcome. As shown in Figure 8, we still observe that applying DISSECT to such cases results in two discovered CTs that change different combinations of colors while EPE-mod converges to the same CT.

A.5.2 CASE STUDY III

Recall the biased CelebA experiment where smiling correlates with "blond hair" and "bangs" attributes. Figure 9 shows additional qualitative samples, suggesting that DISSECT can recover and separate the aforementioned concepts, which other techniques fail to do.

⁹https://github.com/batmanlab/Explanation_by_Progressive_Exaggeration available under MIT License.

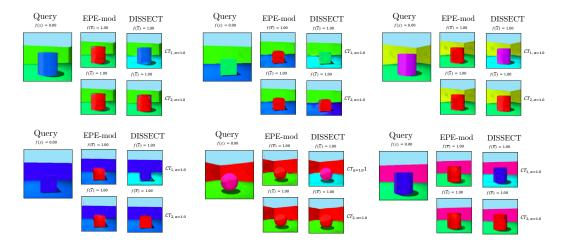


Figure 7: Qualitative results on 3D Shapes when flipping classification outcome from "False" to "True." We observe that EPE-mod converges to finding the same concept, despite having the ability to express multiple pathways to switch the classifier outcome. However, DISSECT can discover the two Distinct ground-truth concepts: CT_1 flips the floor color to cyan, and CT_2 converts the shape color to red.

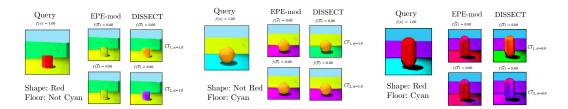


Figure 8: Qualitative results on 3D Shapes when flipping classification outcome from "True" to "False." We observe that EPE-mod converges to finding the same concept, despite having the ability to express multiple pathways to switch the classifier outcome. However, DISSECT is capable of discovering Distinct paths to do so. **Left**: When the input query has a red shape, but the floor color is not cyan, CT_1 flips the shape color to orange and CT_2 flips it to violet. **Middle**: When the input query has a cyan floor, but the shape color is not red, CT_1 flips the floor color to lime, and CT_2 converts it to magenta. **Right**: When the input query has a red shape and cyan floor, CT_1 changes the shape color to dark orange and floor color to lime, and CT_2 flips the shape color to violet and floor color to magenta.

A.5.3 LIMITATIONS

While we provide several qualitative examples, further confirmation from human-subject studies to validate that CTs exhibit semantically meaningful attributes could strengthen our findings.

The number of concepts to be discovered by DISSECT is a hyper parameter that can be selected by the user. While *Distinctness* and *Substitutability* are designed to be globally evaluated across all concepts, *Importance*, *Realism*, and *Stability* scores can be calculated for each concept. We hypothesize that ranking the discovered concepts based on these individual scores can benefit the users. In particular, it can help them focus on more salient concepts and not be overwhelmed by less informative concepts. Future user-studies are required to investigate these hypotheses.

We emphasize that our proposed method does not guarantee finding all the biases of a classifier, nor ensures semantic meaningfulness across all found concepts. One avenue for future explainability work is extending earlier theories [45, 71] that obtain disentanglement guarantees.




Figure 9: Qualitative results on CelebA. A biased classifier has been trained to predict smile probability, where the training dataset has been sub-sampled such that smiling co-occurs only with "bangs" and "blond hair" attributes. EPE does not support multiple CTs. We observe that EPE-mod converges to finding the same concept, despite having the ability to express several pathways to change $f(\bar{x})$ through CT_1 and CT_2 . However, DISSECT can discover Distinct routes: CT_1 mainly changes hair color to blond, and CT_2 does not alter hair color but focuses more on hairstyle and tries to add bangs. Thus it identifies two otherwise hidden biases.

Table 6: Ablation experiment. Different rows show results for CelebA, with different λ_r values. All the other variables are the same across experiments: $\lambda_{cGAN} = 1$, $\lambda_{rec} = 100$, $\lambda_f = 1$.

		Importance						Realism			Distinctness					Su	bstitutabil		Stability		
	l ,	↑ D	÷ 0	⊥ KL	⊥ MSE	↑ CF	↑ CF	↑ CF	⊥ Acc	⊥ Prec	⊥ Rec	↑ Acc	↑ Prec	↑ Prec	↑ Rec	↑ Rec	↑ Acc	† Prec	↑ Rec	↓ CF	↓ Prob
	Ar		1 P	*	† MOL	Acc	Prec	Rec				Acc	(micro)	(macro)	(micro)	(macro)	Sub	Sub	Sub	MSE	JSD
EPE-mod	0	0.859	0.904	0.212	0.048	99.465	99.749	99.180	49.26	33.333	0.118	18.704	50.008	50.108	15.217	15.237	91.810	94.824	89.434	0.446	0.004
DISSECT	0.01	0.813	0.868	0.329	0.067	98.4	99.8	97.0	49.8	0.0	0.0	36.1	53.6	54.5	47.3	47.4	98.4	95.1	85.2	0.796	0.004
DISSECT	0.1	0.866	0.915	0.246	0.046	99.448	99.829	99.065	49.64	36.364	0.799	82.304	93.145	93.210	82.385	82.394	81.122	97.291	66.236	0.453	0.003
DISSECT	1	0.821	0.877	0.309	0.060	98.640	99.785	97.490	49.480	0.000	0.000	96.024	97.594	97.595	97.730	97.732	90.524	92.367	89.524	0.613	0.004
DISSECT	2	0.843	0.882	0.188	0.047	99.165	99.843	98.485	49.16	0.0	0.0	94.980	98.042	98.108	96.056	96.053	91.938	96.937	87.559	0.567	0.005
DISSECT	10	0.044	0.110	2.528	0.324	52.122	52.174	50.945	98.32	98.917	97.740	96.012	98.129	98.132	97.162	97.163	43.033	29.333	5.293	0.414	0.002
DISSECT	100	0.207	0.144	1.416	0.270	59.76	83.096	24.505	99.68	99.841	99.524	96.328	97.582	97.582	98.170	98.170	54.863	63.840	34.266	0.180	0.001

A.6 ABLATION/SENSITIVITY EXPERIMENTS

EPE-mod can be viewed as the ablated version of DISSECT where $\lambda_r=0$. For a more detailed analyses of the influence of the disentanglement element, we conducted an experiment with different λ_r while fixing the other hyperparameters of the model. As seen in Table 6, increasing λ_r up to a point improves *Distinctness* and retains performance on the other criteria of interest. Further increasing λ_r hurts the quality of generated images, and thus negatively impacts *Realism* and *Substitutability*.

A.7 INDIVIDUAL CONCEPT INFLUENCE

Note that metrics such as *Distinctness* and *Substitutability* are not meaningful for each concept. However, *Importance*, *Realism*, and *Stability* can be calculated on each concept separately, or over all concepts. Calculating such metrics for each concept can help us rank them with respect to that criterion. For example, *Importance* scores per concept can tell us which concept is more important

Table 7: Individual *Importance* scores per concept discovered by DISSECT. Discovered 3D Shapes concepts: 1) Red shape, 2) Cyan floor. Discovered SynthDerm concepts: 1) Color, 2) Diameter, 3) Asymmetry, 4) Border, 5) Surgical markings and color. Discovered CelebA concepts: 1) Blond hair, 2) Bangs.

					Importan	ice		
		↑R	$\uparrow \rho$	↓KL	↓MSE	↑ CF	↑ CF	↑ CF
				↓ KL	\ \ WISE	Acc	Prec	Rec
3D Shapes	CT_1	0.823	0.843	1.421	0.084	92.32	100.0	98.64
3D Shapes	CT_2	0.822	0.766	1.794	0.085	98.15	100.0	96.3
	CT_1	0.908	0.747	0.383	0.021	97.615	91.886	89.671
	CT_2	0.895	0.746	0.423	0.023	97.215	90.191	88.294
SynthDerm	CT_3	0.935	0.75	0.276	0.015	98.26	93.61	93.037
	CT_4	0.929	0.749	0.303	0.016	98.195	93.244	92.923
	CT_5	0.919	0.748	0.349	0.018	97.935	92.605	91.507
CelebA	CT_1	0.845	0.882	0.184	0.046	99.08	99.817	98.34
Celeby	CT_2	0.842	0.882	0.192	0.047	99.25	99.868	98.63

Table 8: Interaction between generation quality and explanation quality. Three different sizes have been considered for the underlying GAN architecture: xxsmall, small, base. For comparison, a GAN-only version of base is also included, where all the other components are disabled, i.e. $\lambda_r=0, \lambda_{rec}=0,$ and $\lambda_f=0.$

		Imp	ortance			Reali	ism		Distinctness						
	↑ R	Λ α	J KL	⊥MSE	J FID	J Acc	J Prec	↓ Rec	↑ Acc	↑ Prec	↑ Prec	↑ Rec	↑ Rec		
			↓ KL	1 MISE	\ \ I ID	↓ Acc	↓ 1 ICC	↓ KCC	Acc	(micro)	(macro)	(micro)	(macro)		
GAN-only	0.000	0.000	6.049	0.412	7.367	49.32	0.0	0.0	33.287	0.0	0.0	0.0	0.0		
xxsmall	0.0	0.0	11.526	0.414	110.964	100.0	100.0	100.0	33.3	0.0	0.0	0.0	0.0		
small	0.822	0.803	2.915	0.085	51.002	99.08	99.15	98.99	99.980	99.990	99.990	99.980	99.980		
base	0.84	0.88	0.19	0.047	42.109	49.2	0.0	0.0	95.0	98.0	98.1	96.1	96.1		

in the decision making of the classifier. Table 7 summarizes the *Importance* scores per concept. As expected, given the symmetric design of our experiments, all discovered concepts exhibit similar *Importance* scores.

A.8 INTERACTION BETWEEN GENERATION QUALITY AND EXPLANATION QUALITY

In this section, we evaluate DISSECT with different sizes of underlying GAN architectures. As shown in Table 8, even with imperfect generation quality, DISSECT can still discover relevant concepts with comparable performance in terms of *Importance*, *Distinctness*. This is despite significant impacts on the *Realism* scores. Perfect generation quality can further improve realism. However, a reasonable generation quality is sufficient for successful explanation with DISSECT.

With the recent advances in generative modeling that have achieved great generation quality over a majority of domains, it is timely to utilize them when available for generating realistic-looking explanations. It is worth mentioning that a perfect generation alone is not sufficient for good explanations in terms of performance criteria other than *Realism*. For comparison, we have calculated performance scores of a strong generative model, excluding the interpretability-related terms in the objective function. See the results in Table 8 for the GAN-only row.